
Schoology

Season2 Episode1

Schoology 24/7 is your go to source for anything Schoology, 24 hours a day, 7 days a week. Here you will find updated usage reports, FAQ's of common questions, and tips and tricks for using Schoology in your school/classroom. If you have any questions concerning Schoology, please contact me at

Schoology Assessments

Schoology's new assessments are ready to go. Beginning on October 28th, the *add assessment* option will be available in your *add materials* dropdown. The new assessment tool will offer both the standard question styles (available in test/quiz) as well as new enhanced options(only available in assessments). You will continue to have access to both options from your materials folder but the enhanced questions will only be available in the assessment option. To learn more about the new assessment tool.



Standard

- Multiple Choice
- True/False Matching
- Ordering
- Fill in the Blank Text
- Fill in the Blank Dropdown

🖶 Add Materials 🔻 Add Folder Add Assignment Add Test/Ouiz

🚼 Add Assessment Add File/Link/External Too

Add Discussion

🥪 Add Page Add Media Album

Add Package

Import from Resources C Find Resources

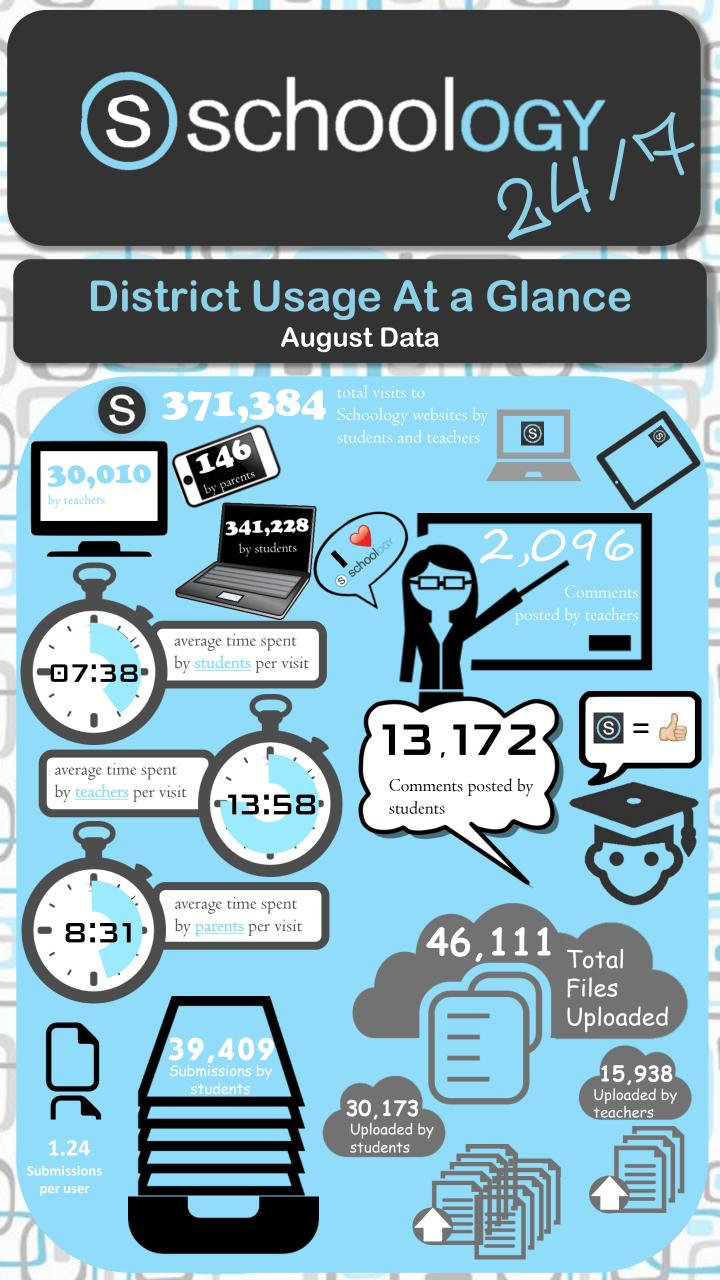
- Fill in the Blank Drag and Drop
- Short Answer/Essay
- Enhanced
- Label Image
- Highlight Hotspot Highlight Image
- Highlight Text
 - Math Short Answer
 - Number Line
 - Chart

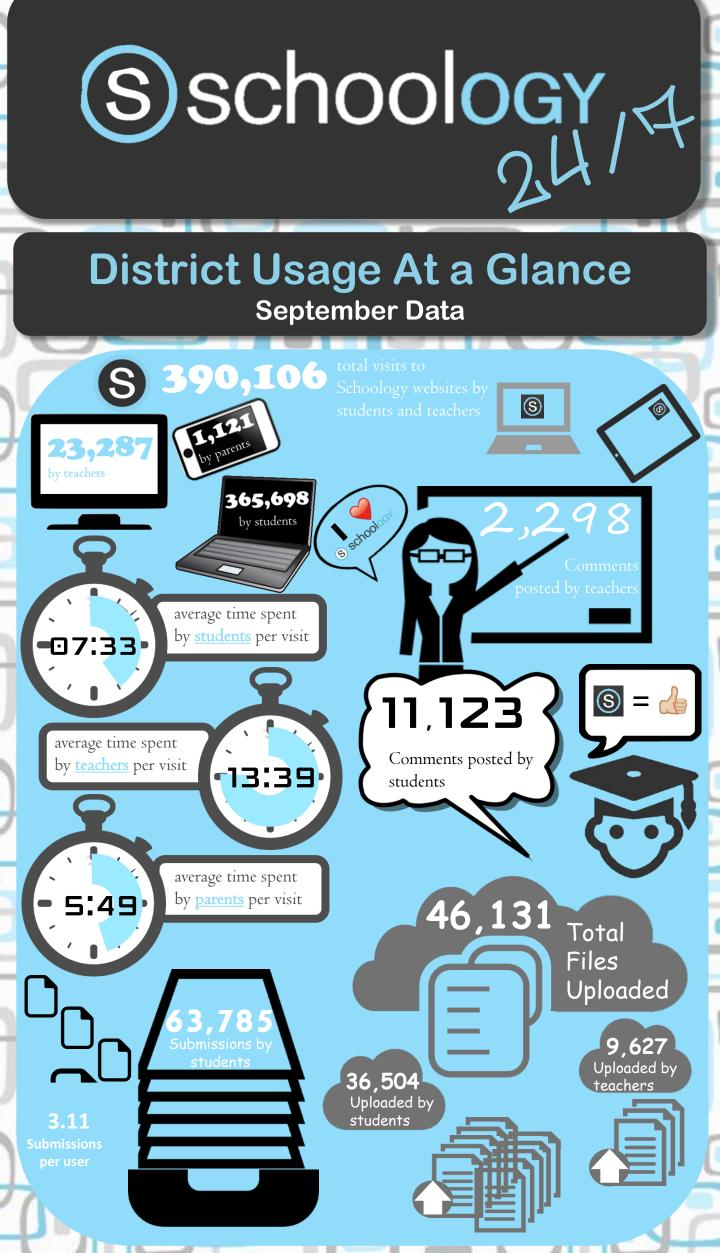
eSchool Integration

A great feature of Schoology is its integration with eSchool. This allows assignments that are graded in Schoology to connect to your eSchool gradebook. Please visit our support page to learn more about this feature.

Important

If you edit an assignment/student score in eSchool, this will override the score in Schoology, and cut off integration for that assignment. That assignment will no longer sync to eSchool. If you need to make any changes, make them in your Schoology gradebook. This will ensure a successful sync with eSchool.





School Usage At a Glance

August/September

Pacetti Bay Middle School

			August	September	% Change
	Total Visits	Student	24,895	26,553	6%
		Teacher	1,921	1,884	-29
>		Parent			
Bay	Page Views	Student	237,537	202,741	-17%
$\mathbf{\hat{n}}$		Teacher	29,225	20,170	-45%
		Parent			
	Avg Time Per Visit	Student	8:12	7:14	-139
cetti		Teacher	11:15	8:52	-27%
		Parent			
()	Comments Posted	Student	1,154	713	-62%
$\tilde{\mathbf{O}}$		Teacher	94	96	29
\underline{S}		Parent			
	Submissions	Student	3,161	3,089	-29
ц П		Teacher	47	5	-840%
		Parent			
	Files Uploaded	Student	3,015	2,287	-32%
		Teacher	851	633	-34%

Above: Your school's Usage for the months of August and September with a month to month change %.
Below: Total Middle School Usage, Average Middle School Usage, and your school's % of the Average. (100 = District Average, <100 = Below the District Average, >100 = Above the District Average)

			August		September		
		August	Middle School Avg.	Percentage of the Avg	September	Middle School Avg	Percentage of the
Total Visits	Student	1,241,163	124,116.30	20%	148,842	14,884.20	178%
	Teacher	178,919	17,891.90	11%	10,787	1,078.70	175%
	Parent	1,390	139	0%	1,117	111.70	0%
Page Views	Student	1,241,163	124,116.30	191%	1,506,034	150,603.40	135%
	Teacher	178,919	17,891.90	163%	171,422	17,142.20	118%
	Parent	1,390	139	0%	10,279	1,027.90	0%
Avg Time Per Visit	Student	10:24	10:24	1 79%	9:42	9:42	75%
	Teacher	14:27	14:22	7 78%	14:36	14:36	61%
	Parent	8:00	8:00	0%	6:02	6:02	0%
Comments Posted	Student	19,570	1,957	59%	6,581	658.10	108%
	Teacher	369	36.9) 127%	1,103	110.30	87%
	Parent						
Submissions	Student	13,550	1,355	223%	37,262	3,726.20	83%
	Teacher	5,694	569.40	8%	218	21.80	23%
	Parent						
Files Uploaded	Student	13,550	1,355	223%	17,945	1,794.50	127%
	Teacher	5,694	569.40	149%	3,776	377.60	168%

Parent